### **CENTRIQ ROUND ADJUSTABLE RECESSED**

### A35977-

Finishes Finishes Lens base number Color Temperature (Diamond) (Triangle) Options

1. To build a product code in our configurator select the specify button on the base model # product page

2. To build a manual product code on this datasheet choose from the options listed below in blue font and add the suffix to the base model #

### GENERAL

Series: Centriq	
Subseries: Centriq Round Adjustable	
Brand: Prolicht	
Division: Architectural	
Mounting Type: Recessed	
Mounting Location: Ceiling	
Subcategory: Spots	
PHYSICAL	
Shape: Cylinder	
Diameter (mm): 120	
Diameter (in): $4\frac{3}{4}$	
Height (mm): 105	
Height (in): 4 <sup>1</sup> / <sub>8</sub>	
Min. Recessing Depth (mm): 120	
Min. Recessing Depth (in): $4\frac{3}{4}$	
Light Distribution: Adjustable / Direct	
Weight (kg): 0.651	
Diffuser: Lens Pack - No Lens / Opal / Linear Spread Lens / Honeyco Spread Lens	omb /
Fixture Finish: SSR / BKV / CWI / CRY / HAB / UFT / ITA / RUA / FTG /	MYG /
LOD / PUS / FRO / FUP / KIA / POP / BLS / SPG / MEY / GOH / GUM / G	
COM / ABZ / JAG / OBR / MOS / ROR	
Fixture Material: Aluminum	
Cut-out Measurements: Dia. 112mm / 4 7/16"	
ELECTRICAL	
Lamp Type: LED (Zhaga Standard)	
Input Wattage (W): 27.4	
Total Output Wattage (W): 24.6	
Dimming: Dali Dimming	
Driver Included: No	
Driver Location: Remote	
Driver Type: Constant Current - Universal	
Driver Class: Class 2	
Input Voltage (V): 120 - 277	
Constant Current (MA): 700	
LED	

#### LED

Color Temperature (°K): 2700-6500 Tunable White

Max. Delivered Lumen (lm): Max 2403	
Nominal Lumen (lm): 2827	
CRI: >90 CRI	
Lamp Life (hrs): 50000	

Lamp	Life	(hrs):	50

#### OPTICAL

Reflector°: 24 / 34 / 54 Adjustability: Rotational 350°; Tilt 90°

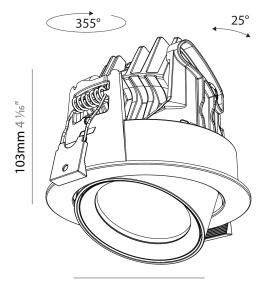
#### **RATINGS AND CERTIFICATIONS**

Certified By: Certified for North American Standards IP rating: IP20

-----

PROJECT			
TYPE			
SPECIFIER			
QUANTITY			
DATE			





Ø120mm 4 3/4"

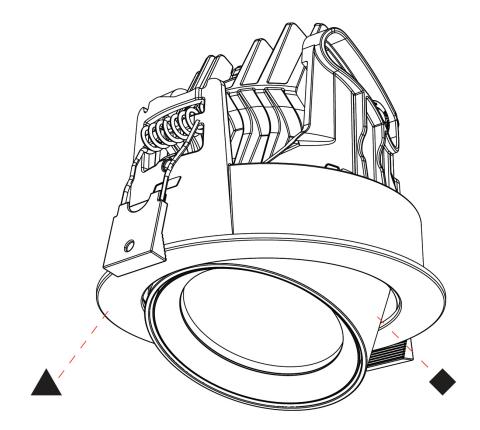
Zaneen Group Inc. © 2024, T 1800-388-3382, F 416-247-9319, www.zaneen.com

Available for International specifications by adding 'INT' at the end of the existing Model #. For assistance on 'custom' specifications, contact zteam@zaneen.com.

### **CENTRIQ ROUND ADJUSTABLE RECESSED**

A35977-

PRUJECI
ТҮРЕ
SPECIFIER
QUANTITY
DATE



Available for International specifications by adding 'INT' at the end of the existing Model #. For assistance on 'custom' specifications, contact zteam@zaneen.com.

### **CENTRIQ ROUND FLEX ADJUSTABLE RECESSED**

#### A35981-

base number	Finishes	Finishes	Beam Angle
	(Diamond)	(Triangle)	Options
	(Diamona)	(Indiagic)	options

1. To build a product code in our configurator select the specify button on the base model # product page

2. To build a manual product code on this datasheet choose from the options listed below in blue font and add the suffix to the base model #

### GENERAL

Series: Centriq Subseries: Centriq Round Flex Adjustable Brand: Prolicht Division: Architectural Mounting Type: Recessed Mounting Location: Ceiling Subcategory: Spots PHYSICAL Shape: Cylinder Diameter (im): 120 Diameter (im): 120 Diameter (in): 4 <sup>3</sup> / <sub>4</sub> Height (im): 105 Height (in): 4 <sup>1</sup> / <sub>8</sub> Min. Recessing Depth (im): 120 Min. Recessing Depth (im): 4 <sup>3</sup> / <sub>4</sub> Light Distribution: Adjustable / Direct Weight (kg): 0.666 Fixture Finish: SSR / BKV / CWI / CRY / HAB / UFT / ITA / RUA / FTG / MYG / LOD / PUS / FRO / FUP / KIA / POP / BLS / SPG / MEY / GOH / GUM / CHC / COM / ABZ / JAG / OBR / MOS / ROR Fixture Material: Aluminum Cut-out Measurements: Dia. 112mm / 4 7/16" ELECTRICAL Lamp Type: LED (Zhaga Standard) Input Wattage (W): 7.3 Dimming: Dali Dimming Driver Included: No Driver Location: Remote Driver Class: Class 2 Input Voltage (V): 120 - 277 Constant Current (MA): 200 LED		
Brand: ProlichtDivision: ArchitecturalMounting Type: RecessedMounting Location: CeilingSubcategory: SpotsPHYSICALShape: CylinderDiameter (mm): 120Diameter (in): $4^{3}_{4}$ Height (mm): 105Height (in): $4^{3}_{4}$ Height (in): $4^{3}_{4}$ Light Distribution: Adjustable / DirectWeight (kg): 0.666Fixture Finish: SSR / BKV / CWI / CRY / HAB / UFT / ITA / RUA / FTG / MYG / LOD / PUS / FRO / FUP / KIA / POP / BLS / SPG / MEY / GOH / GUM / CHC / COM / ABZ / JAG / OBR / MOS / RORFixture Material: AluminumCut-out Measurements: Dia. 112mm / 4 7/16"ELECTRICAL Lamp Type: LED (Zhaga Standard) Input Wattage (W): 8.2Total Output Wattage (W): 7.3Dimming: Dali Dimming Driver Included: NoDriver Location: Remote Driver Class: Class 2 Input Voltage (V): 120 - 277 Constant Current (MA): 200	Series: Centriq	
Division: Architectural Mounting Type: Recessed Mounting Location: Ceiling Subcategory: Spots PHYSICAL Shape: Cylinder Diameter (mm): 120 Diameter (in): $4^{3}_{4}$ Height (mm): 105 Height (in): $4^{3}_{4}$ Height (in): $4^{3}_{4}$ Light Distribution: Adjustable / Direct Weight (kg): 0.666 Fixture Einish: SSR / BKV / CWI / CRY / HAB / UFT / ITA / RUA / FTG / MYG / LOD / PUS / FRO / FUP / KIA / POP / BLS / SPG / MEY / GOH / GUM / CHC / COM / ABZ / JAG / OBR / MOS / ROR Fixture Material: Aluminum Cut-out Measurements: Dia. 112mm / 4 7/16" ELECTRICAL Lamp Type: LED (Zhaga Standard) Input Wattage (W): 8.2 Total Output Wattage (W): 7.3 Dimming: Dali Dimming Driver Included: No Driver Location: Remote Driver Class: Class 2 Input Voltage (V): 120 - 277 Constant Current (MA): 200	Subseries: Centriq Round Flex Adjustable	
Mounting Type: RecessedMounting Location: CeilingSubcategory: SpotsPHYSICALShape: CylinderDiameter (mm): 120Diameter (in): $4^{\frac{3}{4}}$ Height (mm): 105Height (in): $4^{\frac{3}{4}}$ Height (in): $4^{\frac{3}{4}}$ Light Distribution: Adjustable / DirectWeight (kg): 0.666Fixture Einish: SSR / BKV / CWI / CRY / HAB / UFT / ITA / RUA / FTG / MYG / LOD / PUS / FRO / FUP / KIA / POP / BLS / SPG / MEY / GOH / GUM / CHC / COM / ABZ / JAG / OBR / MOS / RORFixture Material: AluminumCut-out Measurements: Dia. 112mm / 4 7/16"ELECTRICAL Lamp Type: LED (Zhaga Standard) Input Wattage (W): 8.2Total Output Wattage (W): 7.3Dimming: Dali Dimming Driver Included: NoDriver Location: Remote Driver Class: Class 2 Input Voltage (V): 120 - 277 Constant Current (MA): 200	Brand: Prolicht	
Mounting Location: CeilingSubcategory: SpotsPHYSICALShape: CylinderDiameter (mm): 120Diameter (in): $4 \frac{3}{4}$ Height (mm): 105Height (in): $4 \frac{1}{2}$ Min. Recessing Depth (mm): 120Min. Recessing Depth (in): $4 \frac{3}{4}$ Light Distribution: Adjustable / DirectWeight (kg): 0.666Fixture Finish: SSR / BKV / CWI / CRY / HAB / UFT / ITA / RUA / FTG / MYG /LOD / PUS / FRO / FUP / KIA / POP / BLS / SPG / MEY / GOH / GUM / CHC /COM / ABZ / JAG / OBR / MOS / RORFixture Material: AluminumCut-out Measurements: Dia. 112mm / 4 7/16"ELECTRICALLamp Type: LED (Zhaga Standard)Input Wattage (W): 8.2Total Output Wattage (W): 7.3Dimming: Dali DimmingDriver Included: NoDriver Location: RemoteDriver Class: Class 2Input Voltage (V): 120 - 277Constant Current (MA): 200	Division: Architectural	
Subcategory: Spots PHYSICAL Shape: Cylinder Diameter (mm): 120 Diameter (in): $4^{3}/_{4}$ Height (mm): 105 Height (in): $4^{3}/_{8}$ Min. Recessing Depth (mm): 120 Min. Recessing Depth (in): $4^{3}/_{4}$ Light Distribution: Adjustable / Direct Weight (kg): 0.666 Fixture Finish: SSR / BKV / CWI / CRY / HAB / UFT / ITA / RUA / FTG / MYG / LOD / PUS / FRO / FUP / KIA / POP / BLS / SPG / MEY / GOH / GUM / CHC / COM / ABZ / JAG / OBR / MOS / ROR Fixture Material: Aluminum Cut-out Measurements: Dia. 112mm / 4 7/16" ELECTRICAL Lamp Type: LED (Zhaga Standard) Input Wattage (W): 8.2 Total Output Wattage (W): 7.3 Dimming: Dali Dimming Driver Included: No Driver Location: Remote Driver Class: Class 2 Input Voltage (V): 120 - 277 Constant Current (MA): 200	Mounting Type: Recessed	
PHYSICALShape: CylinderDiameter (mm): 120Diameter (in): $4^{\frac{3}{4}}$ Height (mm): 105Height (in): $4^{\frac{3}{4}}$ Height (in): $4^{\frac{3}{4}}$ Light Distribution: Adjustable / DirectWeight (kg): 0.666Fixture Finish: SSR / BKV / CWI / CRY / HAB / UFT / ITA / RUA / FTG / MYG / LOD / PUS / FRO / FUP / KIA / POP / BLS / SPG / MEY / GOH / GUM / CHC / COM / ABZ / JAG / OBR / MOS / RORFixture Material: AluminumCut-out Measurements: Dia. 112mm / 4 7/16"ELECTRICALLamp Type: LED (Zhaga Standard) Input Wattage (W): 8.2Total Output Wattage (W): 7.3Dimming: Dali DimmingDriver Included: NoDriver Location: RemoteDriver Class: Class 2Input Voltage (V): 120 - 277Constant Current (MA): 200	Mounting Location: Ceiling	
Shape: CylinderDiameter (mm): 120Diameter (in): $4 \frac{3}{4}$ Height (mm): 105Height (in): $4 \frac{1}{6}$ Min. Recessing Depth (mm): 120Min. Recessing Depth (in): $4 \frac{3}{4}$ Light Distribution: Adjustable / DirectWeight (kg): 0.666Fixture Finish: SSR / BKV / CWI / CRY / HAB / UFT / ITA / RUA / FTG / MYG / LOD / PUS / FRO / FUP / KIA / POP / BLS / SPG / MEY / GOH / GUM / CHC / COM / ABZ / JAG / OBR / MOS / RORFixture Material: AluminumCut-out Measurements: Dia. 112mm / 4 7/16"ELECTRICALLamp Type: LED (Zhaga Standard)Input Wattage (W): 8.2Total Output Wattage (W): 7.3Dimming: Dali DimmingDriver Included: NoDriver Location: RemoteDriver Class: Class 2Input Voltage (V): 120 - 277Constant Current (MA): 200	Subcategory: Spots	
Diameter (mm): 120 Diameter (in): 4 $\frac{3}{4}$ Height (mm): 105 Height (in): 4 $\frac{1}{8}$ Min. Recessing Depth (mm): 120 Min. Recessing Depth (in): 4 $\frac{3}{4}$ Light Distribution: Adjustable / Direct Weight (kg): 0.666 Fixture Finish: SSR / BKV / CWI / CRY / HAB / UFT / ITA / RUA / FTG / MYG / LOD / PUS / FRO / FUP / KIA / POP / BLS / SPG / MEY / GOH / GUM / CHC / COM / ABZ / JAG / OBR / MOS / ROR Fixture Material: Aluminum Cut-out Measurements: Dia. 112mm / 4 7/16" <b>ELECTRICAL</b> Lamp Type: LED (Zhaga Standard) Input Wattage (W): 8.2 Total Output Wattage (W): 7.3 Dimming: Dali Dimming Driver Included: No Driver Location: Remote Driver Type: Constant Current - Universal Driver Class: Class 2 Input Voltage (V): 120 - 277 Constant Current (MA): 200	PHYSICAL	
Diameter (in): $4 \frac{3}{4}$ Height (mm): 105 Height (in): $4 \frac{3}{6}$ Min. Recessing Depth (mm): 120 Min. Recessing Depth (in): $4 \frac{3}{4}$ Light Distribution: Adjustable / Direct Weight (kg): 0.666 Fixture Finish: SSR / BKV / CWI / CRY / HAB / UFT / ITA / RUA / FTG / MYG / LOD / PUS / FRO / FUP / KIA / POP / BLS / SPG / MEY / GOH / GUM / CHC / COM / ABZ / JAG / OBR / MOS / ROR Fixture Material: Aluminum Cut-out Measurements: Dia. 112mm / 4 7/16" <b>ELECTRICAL</b> Lamp Type: LED (Zhaga Standard) Input Wattage (W): 8.2 Total Output Wattage (W): 7.3 Dimming: Dali Dimming Driver Included: No Driver Location: Remote Driver Type: Constant Current - Universal Driver Class: Class 2 Input Voltage (V): 120 - 277 Constant Current (MA): 200	Shape: Cylinder	
Height (mm): 105 Height (in): 4 <sup>1</sup> / <sub>8</sub> Min. Recessing Depth (im): 120 Min. Recessing Depth (in): 4 <sup>3</sup> / <sub>4</sub> Light Distribution: Adjustable / Direct Weight (kg): 0.666 Fixture Finish: SSR / BKV / CWI / CRY / HAB / UFT / ITA / RUA / FTG / MYG / LOD / PUS / FRO / FUP / KIA / POP / BLS / SPG / MEY / GOH / GUM / CHC / COM / ABZ / JAG / OBR / MOS / ROR Fixture Material: Aluminum Cut-out Measurements: Dia. 112mm / 4 7/16" <b>ELECTRICAL</b> Lamp Type: LED (Zhaga Standard) Input Wattage (W): 8.2 Total Output Wattage (W): 7.3 Dimming: Dali Dimming Driver Included: No Driver Location: Remote Driver Type: Constant Current - Universal Driver Class: Class 2 Input Voltage (V): 120 - 277 Constant Current (MA): 200	Diameter (mm): 120	
Height (in): 4 <sup>1</sup> / <sub>8</sub> Min. Recessing Depth (in): 120 Min. Recessing Depth (in): 4 <sup>3</sup> / <sub>4</sub> Light Distribution: Adjustable / Direct Weight (kg): 0.666 Fixture Finish: SSR / BKV / CWI / CRY / HAB / UFT / ITA / RUA / FTG / MYG / COD / PUS / FRO / FUP / KIA / POP / BLS / SPG / MEY / GOH / GUM / CHC / COM / ABZ / JAG / OBR / MOS / ROR Fixture Material: Aluminum Cut-out Measurements: Dia. 112mm / 4 7/16" <b>ELECTRICAL</b> Lamp Type: LED (Zhaga Standard) Input Wattage (W): 8.2 Total Output Wattage (W): 7.3 Dimming: Dali Dimming Driver Included: No Driver Location: Remote Driver Type: Constant Current - Universal Driver Class: Class 2 Input Voltage (V): 120 - 277 Constant Current (MA): 200	Diameter (in): 4 <sup>3</sup> / <sub>4</sub>	
Min. Recessing Depth (mm): 120 Min. Recessing Depth (in): 4 <sup>3</sup> / <sub>4</sub> Light Distribution: Adjustable / Direct Weight (kg): 0.666 Fixture Finish: SSR / BKV / CWI / CRY / HAB / UFT / ITA / RUA / FTG / MYG / LOD / PUS / FRO / FUP / KIA / POP / BLS / SPG / MEY / GOH / GUM / CHC / COM / ABZ / JAG / OBR / MOS / ROR Fixture Material: Aluminum Cut-out Measurements: Dia. 112mm / 4 7/16" <b>ELECTRICAL</b> Lamp Type: LED (Zhaga Standard) Input Wattage (W): 8.2 Total Output Wattage (W): 7.3 Dimming: Dali Dimming Driver Included: No Driver Location: Remote Driver Type: Constant Current - Universal Driver Class: Class 2 Input Voltage (V): 120 - 277 Constant Current (MA): 200	Height (mm): 105	
Min. Recessing Depth (in): 4 $\frac{3}{4}$ Light Distribution: Adjustable / Direct Weight (kg): 0.666 Fixture Finish: SSR / BKV / CWI / CRY / HAB / UFT / ITA / RUA / FTG / MYG / LOD / PUS / FRO / FUP / KIA / POP / BLS / SPG / MEY / GOH / GUM / CHC / COM / ABZ / JAG / OBR / MOS / ROR Fixture Material: Aluminum Cut-out Measurements: Dia. 112mm / 4 7/16" <b>ELECTRICAL</b> Lamp Type: LED (Zhaga Standard) Input Wattage (W): 8.2 Total Output Wattage (W): 7.3 Dimming: Dali Dimming Driver Included: No Driver Location: Remote Driver Type: Constant Current - Universal Driver Class: Class 2 Input Voltage (V): 120 - 277 Constant Current (MA): 200	Height (in): $4\frac{1}{8}$	
Light Distribution: Adjustable / Direct Weight (kg): 0.666 Fixture Finish: SSR / BKV / CWI / CRY / HAB / UFT / ITA / RUA / FTG / MYG / LOD / PUS / FRO / FUP / KIA / POP / BLS / SPG / MEY / GOH / GUM / CHC / COM / ABZ / JAG / OBR / MOS / ROR Fixture Material: Aluminum Cut-out Measurements: Dia. 112mm / 4 7/16" <b>ELECTRICAL</b> Lamp Type: LED (Zhaga Standard) Input Wattage (W): 8.2 Total Output Wattage (W): 7.3 Dimming: Dali Dimming Driver Included: No Driver Location: Remote Driver Type: Constant Current - Universal Driver Class: Class 2 Input Voltage (V): 120 - 277 Constant Current (MA): 200	Min. Recessing Depth (mm): 120	
Weight (kg): 0.666 Fixture Finish: SSR / BKV / CWI / CRY / HAB / UFT / ITA / RUA / FTG / MYG / LOD / PUS / FRO / FUP / KIA / POP / BLS / SPG / MEY / GOH / GUM / CHC / COM / ABZ / JAG / OBR / MOS / ROR Fixture Material: Aluminum Cut-out Measurements: Dia. 112mm / 4 7/16" <b>ELECTRICAL</b> Lamp Type: LED (Zhaga Standard) Input Wattage (W): 8.2 Total Output Wattage (W): 7.3 Dimming: Dali Dimming Driver Included: No Driver Location: Remote Driver Type: Constant Current - Universal Driver Class: Class 2 Input Voltage (V): 120 - 277 Constant Current (MA): 200	Min. Recessing Depth (in): $4\frac{3}{4}$	
Fixture Finish: SSR / BKV / CWI / CRY / HAB / UFT / ITA / RUA / FTG / MYG / LOD / PUS / FRO / FUP / KIA / POP / BLS / SPG / MEY / GOH / GUM / CHC / COM / ABZ / JAG / OBR / MOS / ROR Fixture Material: Aluminum Cut-out Measurements: Dia. 112mm / 4 7/16" <b>ELECTRICAL</b> Lamp Type: LED (Zhaga Standard) Input Wattage (W): 8.2 Total Output Wattage (W): 7.3 Dimming: Dali Dimming Driver Included: No Driver Location: Remote Driver Type: Constant Current - Universal Driver Class: Class 2 Input Voltage (V): 120 - 277 Constant Current (MA): 200	Light Distribution: Adjustable / Direct	
LOD / PUS / FRO / FUP / KIA / POP / BLS / SPG / MEY / GOH / GUM / CHC / COM / ABZ / JAG / OBR / MOS / ROR Fixture Material: Aluminum Cut-out Measurements: Dia. 112mm / 4 7/16" ELECTRICAL Lamp Type: LED (Zhaga Standard) Input Wattage (W): 8.2 Total Output Wattage (W): 7.3 Dimming: Dali Dimming Driver Included: No Driver Location: Remote Driver Type: Constant Current - Universal Driver Class: Class 2 Input Voltage (V): 120 - 277 Constant Current (MA): 200	Weight (kg): 0.666	
COM / ABZ / JAG / OBR / MOS / ROR Fixture Material: Aluminum Cut-out Measurements: Dia. 112mm / 4 7/16" ELECTRICAL Lamp Type: LED (Zhaga Standard) Input Wattage (W): 8.2 Total Output Wattage (W): 7.3 Dimming: Dali Dimming Driver Included: No Driver Location: Remote Driver Type: Constant Current - Universal Driver Class: Class 2 Input Voltage (V): 120 - 277 Constant Current (MA): 200		· · · · ·
Fixture Material: Aluminum Cut-out Measurements: Dia. 112mm / 4 7/16" ELECTRICAL Lamp Type: LED (Zhaga Standard) Input Wattage (W): 8.2 Total Output Wattage (W): 7.3 Dimming: Dali Dimming Driver Included: No Driver Location: Remote Driver Type: Constant Current - Universal Driver Class: Class 2 Input Voltage (V): 120 - 277 Constant Current (MA): 200		CHC /
Cut-out Measurements: Dia. 112mm / 4 7/16" ELECTRICAL Lamp Type: LED (Zhaga Standard) Input Wattage (W): 8.2 Total Output Wattage (W): 7.3 Dimming: Dali Dimming Driver Included: No Driver Location: Remote Driver Type: Constant Current - Universal Driver Class: Class 2 Input Voltage (V): 120 - 277 Constant Current (MA): 200		
ELECTRICAL Lamp Type: LED (Zhaga Standard) Input Wattage (W): 8.2 Total Output Wattage (W): 7.3 Dimming: Dali Dimming Driver Included: No Driver Location: Remote Driver Type: Constant Current - Universal Driver Class: Class 2 Input Voltage (V): 120 - 277 Constant Current (MA): 200		
Lamp Type: LED (Zhaga Standard) Input Wattage (W): 8.2 Total Output Wattage (W): 7.3 Dimming: Dali Dimming Driver Included: No Driver Location: Remote Driver Type: Constant Current - Universal Driver Class: Class 2 Input Voltage (V): 120 - 277 Constant Current (MA): 200		
Input Wattage (W): 8.2 Total Output Wattage (W): 7.3 Dimming: Dali Dimming Driver Included: No Driver Location: Remote Driver Type: Constant Current - Universal Driver Class: Class 2 Input Voltage (V): 120 - 277 Constant Current (MA): 200	ELECTRICAL	
Total Output Wattage (W): 7.3 Dimming: Dali Dimming Driver Included: No Driver Location: Remote Driver Type: Constant Current - Universal Driver Class: Class 2 Input Voltage (V): 120 - 277 Constant Current (MA): 200		
Dimming: Dali Dimming Driver Included: No Driver Location: Remote Driver Type: Constant Current - Universal Driver Class: Class 2 Input Voltage (V): 120 - 277 Constant Current (MA): 200		
Driver Included: No Driver Location: Remote Driver Type: Constant Current - Universal Driver Class: Class 2 Input Voltage (V): 120 - 277 Constant Current (MA): 200		
Driver Location: Remote Driver Type: Constant Current - Universal Driver Class: Class 2 Input Voltage (V): 120 - 277 Constant Current (MA): 200		
Driver Type: Constant Current - Universal Driver Class: Class 2 Input Voltage (V): 120 - 277 Constant Current (MA): 200		
Driver Class: Class 2 Input Voltage (V): 120 - 277 Constant Current (MA): 200		
Input Voltage (V): 120 - 277 Constant Current (MA): 200		
Constant Current (MA): 200		
LED	Constant Current (MA): 200	
	LED	

Color Temperature (°K): 2700-6500 Tunable White
Max. Delivered Lumen (lm): 391 - 451
Nominal Lumen (lm): 576 - 664
CRI: >90 CRI
Lamp Life (hrs): 50000

#### OPTICAL

Adjustability: I	Rotational 350°	/ Tilt 25°

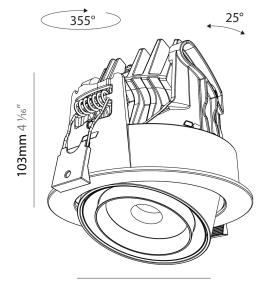
#### **RATINGS AND CERTIFICATIONS**

Certified By: CSA Certified to UL and CSA Standards IP rating: IP20

PROJECT

TROJECT			
TYPE			
SPECIFIER			
QUANTITY			
DATE			





Ø120mm 4 3/4"

Zaneen Group Inc. © 2024, T 1800-388-3382, F 416-247-9319, www.zaneen.com

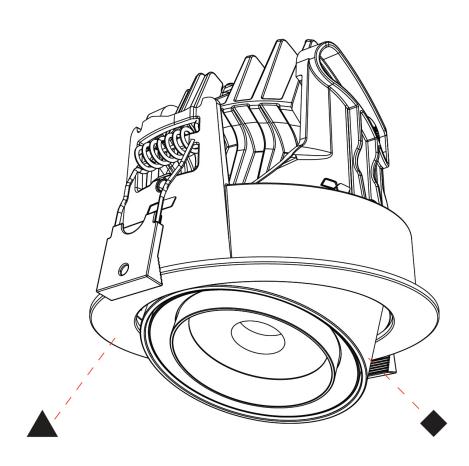
Available for International specifications by adding 'INT' at the end of the existing Model #. For assistance on 'custom' specifications, contact zteam@zaneen.com.

**CENTRIQ ROUND FLEX ADJUSTABLE RECESSED** 

PROJECT

FROJECT
ТҮРЕ
SPECIFIER
QUANTITY
DATE

A35981-



Available for International specifications by adding 'INT' at the end of the existing Model #. For assistance on 'custom' specifications, contact zteam@zaneen.com. In a constant effort to supply the best product, we reserve the right to change specifications or materials without notice. The most recent specification sheets are found at zaneen.com Page 4/8

## **CENTRIQ SQUARE ADJUSTABLE RECESSED**

#### A35985-

base number Finishes Finishes Lens Beam Angle (Diamond) (Triangle) Options Options

1.To build a product code in our configurator select the specify button on the base model # product page

2. To build a manual product code on this datasheet choose from the options listed below in blue font and add the suffix to the base model #

### GENERAL

GENERAL	
Series: Centriq	
Subseries: Centriq Square Adjustable	
Brand: Prolicht	
Division: Architectural	
Mounting Type: Recessed	
Mounting Location: Ceiling	
Subcategory: Spots	
PHYSICAL	
Shape: Cylinder	
Diameter (mm): 120	
Diameter (in): 4 ¾	
Length (mm): 120	
Length (in): $4\frac{3}{4}$	
Height (mm): 105	
Height (in): 4 <sup>1</sup> / <sub>8</sub>	
Min. Recessing Depth (mm): 120	
Min. Recessing Depth (in): $4\frac{3}{4}$	
Light Distribution: Adjustable / Direct	
Weight (kg): 0.665	
Diffuser: Lens Pack - No Lens / Opal / Linear Spread Lens / Honey	comb /
Spread Lens	
Fixture Finish: SSR / BKV / CWI / CRY / HAB / UFT / ITA / RUA / FTG	
LOD / PUS / FRO / FUP / KIA / POP / BLS / SPG / MEY / GOH / GUM , COM / ABZ / JAG / OBR / MOS / ROR	UHC/
Fixture Material: Aluminum	
Cut-out Measurements: Dia. 112mm / 4 7/16"	
ELECTRICAL	
Lamp Type: LED (Zhaga Standard)	
Input Wattage (W): 27.4	
Total Output Wattage (W): 24.6	
Dimming: Dali Dimming	
Driver Included: No	
Driver Location: Remote	
Driver Type: Constant Current - Universal	
Driver Class: Class 2	
Input Voltage (V): 120 - 277	
Constant Current (MA): 700	
LED	
––– Color Temperature (°К): 2700-6500 Tunable White	
Max. Delivered Lumen (lm): 2058 - 2329	
Nominal Lumen (Im): 2497 - 2827	
CRI: >90 CRI	
Lamp Life (hrs): 50000	
OPTICAL	
Reflector°: 24 / 34 / 54	
Adjustability: Rotational 350° / Tilt 25°	
RATINGS AND CERTIFICATIONS	

#### RATINGS AND CERTIFICATIONS

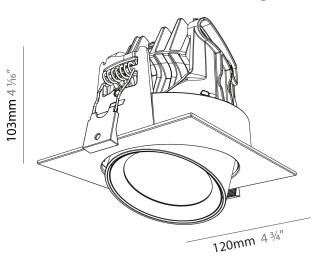
Certified By: CSA Certified to UL and CSA Standards IP rating: IP20 PROJECT

TROJECT			
TYPE			
SPECIFIER			
QUANTITY			
DATE			

25°



355°



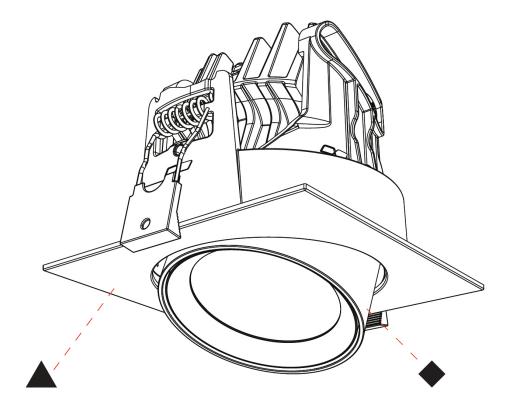
A

Available for International specifications by adding 'INT' at the end of the existing Model #. For assistance on 'custom' specifications, contact zteam@zaneen.com.

### **CENTRIQ SQUARE ADJUSTABLE RECESSED**

A35985-

PROJECT			
TYPE			
SPECIFIER			
QUANTITY			
DATE			



Zaneen Group Inc. © 2024, T 1800-388-3382, F 416-247-9319, www.zaneen.com

Available for International specifications by adding 'INT' at the end of the existing Model #. For assistance on 'custom' specifications, contact zteam@zaneen.com.

## CENTRIQ

**Fixture Finish** 

PROJECT

PROJECT			
ТҮРЕ			
SPECIFIER			
QUANTITY			
DATE			

Sparkling Silver - 01 (SSR)	Black Velvet - 02 (BKV)	Crystal White - 03 (CWI)	Creamy - 04 (CRY)	Hampton Bay - 05 (HAB)	Urban Forest - 07 (UFT)
In the Army - 08 (ITA)	Rusty Angel - 09 (RUA)	Fade to Gray - 12 (FTG)	Mysterious Gray - 13 (MYG)	Lost Dream - 15 (LOD)	Purple Sky - 16 (PUS)
Fresh Oh - 17 (FRO)	Funky P 18 (FUP)	Kissing Aphrodite - 19 (KIA)	Poseidon's Paradise - 20 (POP)	Blue Sky - 21 (BLS)	Spring Green - 22 (SPG)
Mellow Yellow - 23 (MEY)	Golden Heart - 24 (GOH)	Gun Metal - 25 (GUM)	Champagne Cream - 26 (CHC)	Copper Mine - 27 (COM)	Ancient Bronze - 28 (ABZ)
Jazz Gold - 29 (JAG)	Olive Breeze - 30 (OBR)	Moonlight Silver - 31 (MOS)	Rosewood Red - 32 (ROR)		

Digital: Not all screens are calibrated the same, and therefore, colors will appear differently between screens. Physical: When texture is involved, there will be variations in color, character and tone within a product series and between product families.

Gun Metal: No Gun Metal finish is alike. It combines a mixture of transparent and black color particles which ensures a highly individual effect and no luminaire being identical. Champagne Cream, Copper Mine, Ancient Bronze + Jazz Gold: These finishes have slight fading from specific powder coating production. Each luminaire will slightly vary.

Available for International specifications by adding 'INT' at the end of the existing Model #. For assistance on 'custom' specifications, contact zteam@zaneen.com.

## CENTRIQ

PROJECT

\_\_\_\_\_

TYPE

SPECIFIER

QUANTITY

DATE

### LEGEND

		_			
↓_	floor-mounted	¥	pivotable	$\circledast$	special LED (upon request) RGB, RGBW, tunable, gold+, meat+, art+, fashion+
$\overline{}$	wall and ceiling: recessed and surface mounted	C	rotating	0	warm dim / natural dimming LED
$\uparrow$	ceiling-mounted and wall-mounted	Œ	illuminate tilted	Ø	rechargeable battery powered
$\rightarrow$	wall-mounted	T	color of suspension cable	1111 1100	fixture with natural vivid LED (upon request)
Y	omni-directional light distribution	÷	length of suspension cable	CRI	color rendering index
À	direct light distribution	Δ	reflector degree selection	€К	color temperature
	direct/indirect light distribution	s s	super spot	LM	lumen (luminous flux)
$\mathbf{\mathbf{x}}$	indirect light distribution	Å	lens	₩.	efficacy (lumens per watt)
	asymmetric light distribution	8	lens pack	UGR	Unified Glare Rating (UGR) range from 5-40
	aura light distribution	0	shine ring	318	marine grade (AISI 316 stainless steel)
R	round wall or ceiling cut-out	$\odot$	integrated shine ring with diffuser	٢	walk on
5	square wall or ceiling cut-out	Ċ	free individual colors 01-29	۲	drive on
d d	the supplied jig specifies the cutout dimensions	Č.	individual colors: 00 (free of charge), 01-25 (extra charge)	<b>Osc</b>	Dark Sky Compliance
(++) M+	minimum distance (meters) lamp - object	۲	luminaire part to be colored (F1)	Ġ	Americans with Disabilities Act (less than 4" off the wall located between 27"-84" from floor)
£	recessed depth		luminaire part to be colored (F2)		lamp protected against explosion
1	ceiling thickness in mm		luminaire part to be colored (F3)		blown glass using traditional methods by master glass blower
	ceiling thickness selection		luminaire part to be colored (F4)	(ه)	acoustic material
	dimmable DP (phase), DV (0-10V), DD (dali), DS (step-dim)		luminaire part to be colored (F5)		protection class I, protection insulation
<b>~</b>	included or excluded LED driver/transformer/ control gear	•	color of 3-circuit adaptor		protection class II, protection insulation
স	separately switchable	$\odot$	indirect diffuser		ETL Certified to UL and CSA Standards
<b>シ</b> リ	sensor	D	direct diffuser	c (U) us	UL Certified to UL and CSA Standards
()	remote control	$\boldsymbol{\Theta}$	ball-proof (upon request)	<b>S</b> .	CSA Certified to UL and CSA Standards
ו	available upon request	U	accessory	$(\mathbb{Z})$	Certified for North American Standards

### **IP RATING**

IP20	protected against ingress of solid bodies greater than 12.5mm (finger)
IP33	protected against ingress of solid bodies greater than 2.5mm protected against sprays of water up to 60 degrees from the vertical (rain)
IP40	protected against ingress of solid bodies greater than 1mm (wire) no protection against the ingress of moisture
IP43	protected against ingress of solid bodies greater than 1mm (wire) protected against sprays of water up to 60 degrees from the vertical (rain)
IP44	protected against ingress of solid bodies greater than 1mm (wire) protected against water splashed from all directions
IP54	protected against limited ingress of dust (wet rooms/covered outdoor areas) protected against water splashed from all directions
IP65	protected against ingress of dust protected against jets of water
1966	protected against ingress of dust protected against powerful jets of water or heavy seas
IP67	protected against ingress of dust protected against immersion of water between 15cm - 1m for 30 minutes
IP68	protected against ingress of dust protected against immersion of water under pressure for long periods

### **IK RATING**

КО1	protected against 0.14 joules impact (equivalent to 0.25kg mass dropped from 56mm above the surface)
КО2	protected against 0.2 joules impact (equivalent to 0.25kg mass dropped from 80mm above the surface)
КОЗ	protected against 0.35 joules impact (equivalent to 0.25kg mass dropped from 140mm above the surface)
КО4	protected against 0.5 joules impact (equivalent to 0.25kg mass dropped from 200mm above the surface)
КО5	protected against 0.7 joules impact (equivalent to 0.25kg mass dropped from 280mm above the surface)
КОб	protected against 1 joules impact (equivalent to 0.25kg mass dropped from 400mm above the surface)
IK07	protected against 2 joules impact (equivalent to 0.5kg mass dropped from 400mm above the surface)
КОВ	protected against 5 joules impact (equivalent to 1.7kg mass dropped from 300mm above the surface)
1609	protected against 10 joules impact (equivalent to 5.0kg mass dropped from 200mm above the surface)
К10	protected against 20 joules impact (equivalent to 5.0kg mass dropped from 400mm above the surface)